

High-performance, Powerful, Programmable

# InVehicle G710 Series

### On-board 4G Cellular Gateway



The InVehicle G710 4G LTE gateway provides high-speed and secure network access for vehicles and transportation services, including special-purpose, heavy equipment, law enforcement, emergency, engineering and ambulance vehicles. The cloud-based fleet management platform provides continuous supervision for logistics management, asset tracking, mobile offices and government security works.

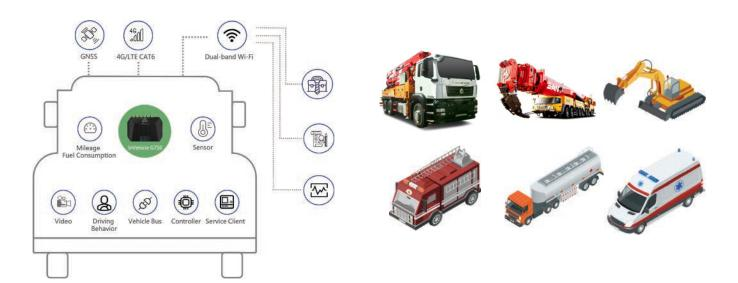
The InVehicle G710 has industrial grade hardware platform, high-speed Wi-Fi and LTE CAT6 WAN to provide fast, reliable and secure network access for vehicles and vehicle-mounted devices. It supports CAN bus for real-time collection of vehicle data; built-in advanced satellite navigation system for continuous accurate positioning; combining with remote analysis software, it supports monitoring of dangerous driving behaviors.

The gateway is embedded with powerful edge computing capability and supports fast custom development by Python. It also supports MS Azure and AWS IoT clouds.

The InVG710 vehicle gateway is suitable for fleet management as well as vehicle operation process control. Applications include:

- Heavy equipment: trucks, excavators, cranes, loaders, bulldozers
- Public safety: law enforcement vehicles, fire engines, waste collection vehicles
- Defense forces: combat vehicles, emergency communication vehicles
- · Logistics transport: express logistics
- Special goods transport: hazardous goods, vaccines, cold chain
- · First Aid: ambulances, tele-medical vehicles
- Public transportation: buses, long-distance buses

### Application Case



### Features and Advantages

- + Supports 4G LTE CAT6
- Built-in link redundancy, dual SIM, link backup
- + Dual-band Gigabit Wi-Fi and Ethernet
- + Easy to manage and deploy in large scale
- + Vehicle-mounted OTA upgrade service
- Integrated OBD-II/J1939/diagnostic interface
- Industrial-grade chip, communication module and electronic components
- Supports Python and Docker for secondary development

#### Designed for vehicles

Designed for challenging operating environments in vehicles. Industrial-grade processor chip ensures continuous operation on-board vehicles. IP64 protection, resistant to challenging conditions like water splash, dust, shock, vibration, damp heat and high and low temperatures.

#### Global satellite positioning

72-channel high-precision high-sensitivity global satellite positioning system, tracks vehicle locations precisely at any time anywhere.

#### Inertial navigation

Integrates inertial navigation system. When GNSS positioning becomes inaccurate due to weak signal, no signal or multi-path effect, the gateway will still provide excellent positioning accuracy, enabling continuous accurate tracking of the vehicle.

#### Driving behavior monitoring

Integrated 3D accelerometer and gyroscope can help to monitor in real time dangerous driving behaviors like rapid acceleration, sudden braking and sharp turns, as well as collision events. This will help to reduce accidents, protect personnels and cargoes safe with preventive measures, and finally reduce operation losses and improve customer satisfaction.

#### Vehicle diagnostics collection

Integrates multiple interfaces including OBD-II and J1939 to collect vehicles diagnostics, and API interface to upload the data to the application platform in real time. By analyzing the diagnostic data, the application platform can timely detect health issues of vehicles, shorten response duration.

#### Rich vehicle-mounted I/O

Integrates multiple channels of I/O inputs, outputs, and analog inputs, can connect a wide range of sensors. Integrates Bluetooth 4.1 to connect vehicle-mounted Bluetooth electronic devices. Supports RS232/RS485 serial port, can connect field service devices to implement asset management or service workflow.

#### Edge computing

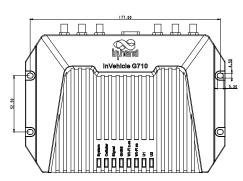
Outstanding edge computing capabilities extend analytical calculation to the network edge within the vehicle, improving the efficiency of data processing, which meets the basic need for real-time business and application intelligence in the Internet of Vehicles (IoV) industry. Supports Node-RED Low-code edge computing solutions.

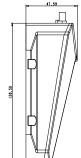
#### Fleet management platform

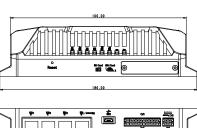
Supports access to InHand or a 3rd-party fleet management platform to perform: task assignment, route planning, vehicle tracking, real-time messaging, geofencing, etc. Supports network management, reducing the complexity of device management and service deployment.

#### Developer features

The comprehensive secondary development platform opens key system resources to users, facilitating fast development and deployment of custom applications. Integrating cloud-end IoT SDK, enables quick building of AWS, Azure and other mainstream clouds based applications.







_	
<b>-</b>	

7\* : AI6/DI6/FWD 17\* : AI5/DI5/WHEELTICK

10

20PIN Definition

Definition -485

CANL

DO4

GND

AI6/DI6

AI4/DI4

AI2/DI2

GND



PIN

11

12

13

14

15

16

17\*

19

20

Definition

485

CANH

DO3

DO1

GND

AI5/DI5

AI3/DI3

GND

## Product Specifications

invenicie dynoni	ardware Specifications				
Hardware Platforn	n				
CPU	ARM Cortex A7	RAM	1GB/512MB DDR3		
FLASH	8GB eMMC	3GB eMMC Main 717MHz Frequency			
Satellite Navigation	on				
GNSS Receiver	GPS, GLONASS, Galileo, Bei	idou			
Built-in Sensor	Inertial navigation sensor (accelerometer and gyroscope)				
Positioning Deviation	1.5m (With SBAS); 2.5m (Au	tonomous)			
Tracking Sensitivity	-160dBm	Location Update Rate	MAX 10Hz		
Interfaces		Opuale Hale			
Cellular	LTE CAT6/CAT4	Ethernet	4*10/100/1000 Mbps RJ45 interface		
Serial Port	RS232 serial (DB-9)	USB Port	USB2.0 Micro-B (Read- write: Max 480Mbps)		
MicroSD	Micro SD Card (up to 32GB, 20MB/s)	Bluetooth Bluetooth 4.1			
Antenna	SMA-K: Cellular, GNSS, Dive	rsity; RPSMA-K:	2*Wi-Fi, Bluetooth		
Indicator	System, LTE, Signal, GNSS,	Wi-Fi 2.4G, Wi-Fi	5G, U1, U2		
Wi-Fi		,			
Frequency	2.4G / 5GHz dual-band	Protocol	Wi-Fi 5		
Maximum Output	2.4G: 17dBm 5G: 17dBm	Working Mode	AP / Client		
Automotive Interfa					
Diagnostic	CanBus	DI	6 * digitali input		
Interface		 	6 * digitali input		
DO	4 * digital output	Al	6 * analog input		
RS485	RS485 serial (A+, B-, GND)	Other	1 WIRE (driver ID / temperature sense)		
Power Supply					
Pin Definition	V+, V-, ignition signal, NC (4 p	oins)			
Input Voltage	9-36VDC [configurable to 7-3	6VDC]			
Protection	Built-in voltage transient prote	ection, with delaye	ed ignition induction		
Standby Power	0.006W - monitors ignition sig	nal only; system	starts on ignition		
Operating Power	12.00W - average when RF m	nodule not running	g at full load		
Peak Power	18.20W - peak value when R	F module running	at full load		
Mechanical Featu	res				
Installation	Wall-mounting	Protection	IP64		
Cooling	Radiation cooling	Rating Housing	Die-cast aluminum		
Dimensions	186 x 128.5 x 48	Real Time			
(mm)		Clock	Supported		
Weight	775g				
SIM Card Slot	Dual SIM	SIM Card Spec	2FF		
Environment					
Operating Temperature	-30 °C ~ +70 °C -22 °F ~ +158 °F	Storage Temperature	-40 °C ~ +85 °C -40 °F ~ +185 °F		
Humidity	95% RH @ 60°C				
Vehicle					
Automotive Standard	ECE-R118, IEC60068-2-31	Rail Standard	EN50155, EN50121, EN61373, EN45545		
EMC	Level 3 (EN61000-4-2, EN61000-4-3, EN61000-4-4, EN61000-4-5, EN61000-4-6, EN61000-4-18)				
Physical					
Shock	IEC60068-2-27	Vibration	IEC60068-2-6		
Fall	IEC60068-2-32				
Certificate	CE, FCC, IC, PTCRB, AT&T, E	Mark DallC			

	tware Specifications			
Network Connection	†·····			
Network Access	APN, VPDN LAN Protocol	ARP, Ethernet		
Access Authentication	CHAP/PAP/MS-CHAP/MS-CHAP V2			
Network Protocols	4			
IP Application	IPv6,Ping, Traceroute, DHCP server/relay/clie Telnet, SSH, HTTP, HTTPS, TFTP, FTP, SFTF			
IP Routing	Static routing, RIP, OSPF, BGP, IGMP Proxy			
Network Security	<del>i</del>			
Firewall	SPI, DoS attack defense, multicast/Ping probe filter, ACLs Supports NAT, PAT, DMZ, port mapping, virtual server			
User Level	2 levels: administrator; read-only user			
AAA	Local authentication, Radius, Tacacs+, LDAP			
CA Certificate	PEM, PKCS12, SCEP			
VPN	IPsec VPN, L2TP, DMVPN, GRE, OPENVPN,	CA		
Reliability				
Backup	Floating routing, VRRP, interface backup			
Link Detection	Sends heartbeat packet to detect, auto redial	when disconnected		
Watchdog	Runs self-detection and auto-repairing of devi	ce faults		
Offline Storage	Built-in cache, records key data when network	unavailable		
Ports				
VLAN Partition	Supported Port Mirroring	Supported		
WLAN				
Protocol	IEEE802.11 b/g/n/a/ac			
Security	Shared key, WPA/WPA2 authentication, WEP	/TKIP/AES encryption		
Network Manageme	ent			
Configuration	Local or remote HTPP, HTTPS, Telnet, SSH			
Upgrade	Local or remote WEB, DM, TFTP, FTP, SFTP	Local or remote WEB, DM, TFTP, FTP, SFTP server		
AAA	Local / Radius / TACACS +			
Network Diagnostic	Ping, Traceroute, Sniffer (network packet capt	uring tool)		
Edge Computing Fr	ramework			
Edge Computing Platform	An edge computing platform integrating netwo	ork, computing, storage		
Edge Computing Engine	Python & Docker			
SDK	Python 3 SDK, Docker SDK and Azure IoT Edge SDK			
IDE	Visual Studio Code			
IoT Architecture	Supports MQTT, DDS, AMQP, XMPP, JMS, R	EST, CoAP		
3rd Party Cloud	MS Azure, SmartFleet and development APIs for other third-party platforms			
Docker images	Node-RED, Ubuntu, Docker for ARM 32 etc.			
Application Services	S			
Fleet Management Cloud	InHand SmartFleet cloud platform: task allocation, route planning, vehicle tracking, real-time messaging, geofencing, batch firmware upgrade, batch configuration backup, application upgrade			
Vehicle Telemetry	Rich interfaces for vehicle telemetry and asse	Rich interfaces for vehicle telemetry and asset tracking devices		
Event Alarm	Customizable event alarms: digital input, network, service status, power supply, temperature, voltage, etc.			
Message Push	SMS, Email, App, device digital output			



## Ordering Guide

Model	Cellular Type	UE Category	RAM	CANBUS	GNSS	Wi-Fi	Bluetooth	Region
VG710-L-FS39	LTE-FDD Band2/4/5/12/13/17/29 UMTS/HSPA+Band2/4/5 GSM/GPRS/EDGE 850/900/1800/1900MHz	LTE CAT6	1GB	√	<b>√</b>	√	<b>√</b>	NorthAmerica LatinAmerica CaribbeanCoast
VG710-L-FS59	LTE-FDD Band1/3/5/7/8/1819/20/26/28A/28B LTE-TDD Band38/39/40/41 UMTS/HSPA+Band1/3/5/6/8 TD-SCDMA Band34/39 GSM/GPRS/EDGE900/1800MHz	LTE CAT6	1GB	√	√	√	√	Europe Africa Asia Oceania
VG710-L-FQ78	LTE-FDD Band1/2/3/4/5/7/8/28 LTE-TDD Band40 WCDMA Band1/2/5/8 GSM/EDGE Band2/3/5/8	LTE CAT4	1GB	$\checkmark$	√	√	<b>√</b>	LatinAmerica Australia NewZealand
VG710-L-LQ20	LTE-FDD Band1/3/5/8 LTE-TDD Band38/39/40/41 TD-SCDMABand34/39 UMTS (DC-HSPA+) Band1/8 EVDO800MHzCDMA-1x800MHz EDGE/GPRS/GSM850/900/1800/1900MHz	LTE CAT4	1GB	√	√	<b>√</b>	√	China
VG710-FS39	LTE-FDD Band2/4/5/12/13/17/29 UMTS/HSPA+Band2/4/5 GSM/GPRS/EDGE 850/900/1800/1900MHz	LTE CAT6	512MB	$\checkmark$	√	√	√	NorthAmerica LatinAmerica CaribbeanCoast
VG710-FS59	LTE-FDD Band1/3/5/7/8/18/19/20/26/28A/28B LTE-TDD Band38/39/40/41 UMTS/HSPA+Band1/3/5/6/8 TD-SCDMA Band34/39 GSM/GPRS/EDGE900/1800MHz	LTE CAT6	512MB	$\checkmark$	√	√	√	Europe Africa Asia Oceania China
VG710-LQ20	LTE-FDD Band1/3/5/8 LTE-TDD Band38/39/40/41 TD-SCDMABand34/39 UMTS (DC-HSPA+) Band1/8 EVDO800MHzCDMA-1x800MHz EDGE/GPRS/GSM850/900/1800/1900MHz	LTE CAT4	512MB	$\checkmark$	√	√	√	China
VG710-FQ78	LTE-FDD Band1/2/3/4/5/7/8/28 LTE-TDD Band40 WCDMA Band1/2/5/8 GSM/EDGE Band2/3/5/8	LTE CAT4	512MB	√	√	√	<b>√</b>	LatinAmerica Australia NewZealand
Example :	VG710-FS59 vehicle-mounted gateway, 4 Ethe CANBUS, GNNS global satellite positioning, W							HSPA+ networks, supports



Antenna	Order Code	Specifications
LTE 4G Antenna	AANT090025	LTE/GSM/CDMA/DCS/PCS/WCDMA/UMTS/HSDPA/GPRS/EDGE 824-960MHz, 1710-2700Mhz 1M RG-174 cable with SMA-J1.5 connector, dimensions: 2000±20mm
GNSS Antenna	AANT040005	GPS/GALILEO: 27±2 dB@1575.42MHz GLONASS: 27±2 dB@1602MHz, dimensions: 55.6x50.5mm
GNSS Antenna	AANT040006	GPS/GALILEO: 27±2 dB@1575.42MHz GLONASS: 27±2 dB@1602MHz, dimensions: 50x38.5mm
Wi-Fi Antenna (Rubber Ducky)	AANT060016	2400~2500MHz / 4900~5850MHz, peak gain 5±0.5dBi,
Wi-Fi Antenna (Antenna Adhesive)	AANT060018	2400~2500MHz / 4900~5850MHz, peak gain ≤ 3dBi, dimensions: 2000±20mm
Bluetooth Antenna (Rubber Ducky)	AANT060017	2.4GHz, peak gain ≤ 2dBi
Cable	Order Code	Specifications
Power Cable	SCAB000216	The cable has A and B ends: A is 4PIN end to connect to VG710; B is open end, suitable for field engineering projects. To perform indoo testing, a power adapter needs to be prepared separately.
20 PIN Extension Cord	SCAB000219	The cable has A and B ends: A is 20PIN end to connect to VG710; B is open end, suitable for field engineering projects and testing.
OBD-II Power Cable	SCAB000235	P1 is 20PIN; P2 is 4PIN power terminal; P3 is OBD-II male; P4 is I/O open end, suitable for engineering projects; P5 is ignition signal cable, please connect to the ignition signal of the vehicle before use. Suitable for field engineering projects.
J1939 9PIN Power Cable	SCAB000234	P1 is 20PIN; P2 is 4PIN power terminal; P3 is J1939 9PIN female; P4 is I/O open end, suitable for engineering projects; P5 is ignition signal cable, please connect to the ignition signal of the vehicle before use. Suitable for field engineering projects.
J1939 6PIN Power Cable	SCAB000233	P1 is 20PIN; P2 is 4PIN power terminal; P3 is J1939 6PIN female; P4 is I/O open end, suitable for engineering projects; P5 is ignition signal cable, please connect to the ignition signal of the vehicle before use. Suitable for field engineering projects.
20 PIN to OBD-II	SCAB00 0215	This cable has A, B, C and D ends: A is 20PIN female; B is OBD female; C is A duplicate but male; D is OBD male, suitable for field engineering projects and testing.

#### **About Us**

InHand Networks is a global leader of Industrial IoT, with a record of tremendous success following groundbreaking innovation since our inception in 2001.

InHand serves world-class partners and customers with industrial M2M routers, gateways, industrial Ethernet switches, rugged computers and IoT management platforms. We provide IoT solutions for various vertical markets including Smart Grid, Industrial Automation, Remote Machine Monitoring, Smart Vending, Smart City, Retail and more.

Proudly bearing the marks of both Rockwell Automation Technology Partner in Asia-Pacific and Schneider Electric Technology Partner, InHand Networks defines industrial innovation and reliability.



43671 Trade Center Place, Suite 100, Dulles, VA 20166, USA T: +1 (703) 348-2988 E: info@inhandnetworks.com www.inhandnetworks.com